

Video submission

Student Ambassadors should be confident, articulate and passionate about BU and that's what we're looking for in your video. We won't be shortlisting you based on the standard of your editing, it's about what you say and how you say it!

What you'll be doing

We would like you to submit a short (**one - two minutes long**) video explaining 'why you chose your course, why you love it, and why you are applying for this specialism'.

Things to remember

- Introduce yourself, your course and year of study:
 "Hello, I'm Rebecca and I am a 2nd year Geography student"
- Plan what you want to say before you start filming
- Be honest and friendly
- Remember this is part of your job application so be positive and enthusiastic

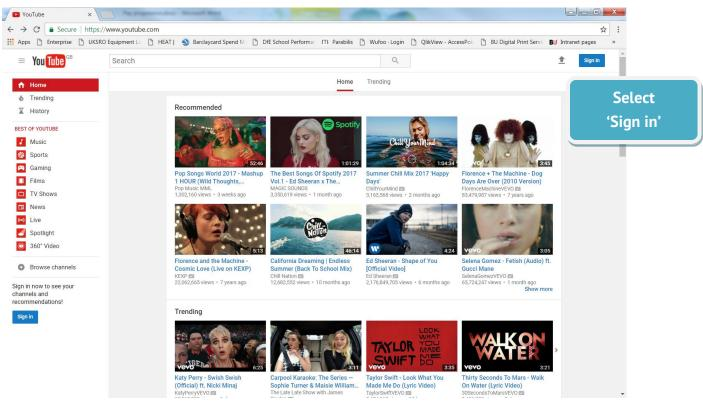
Inspiration

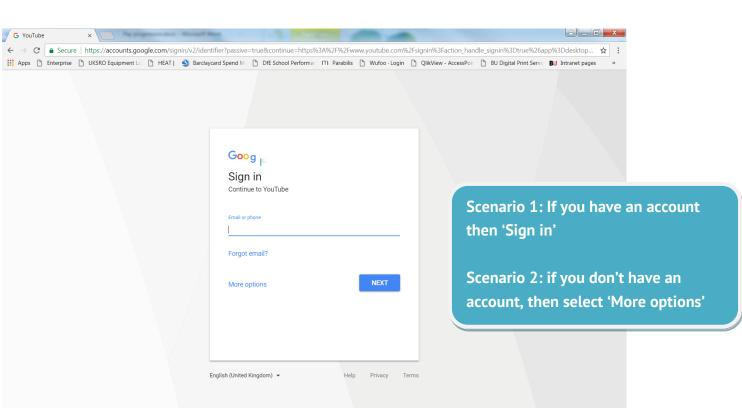
We asked some of our team to create some videos to give you some inspiration. Their brief was to tell us why they chose their university and their course – check them out!

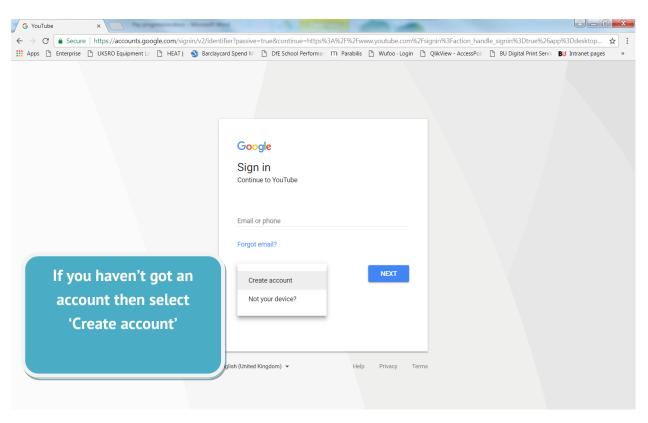
- <u>Daisy Hockley</u>
- Emily Hymus
- Imogen Byers
- Steph White

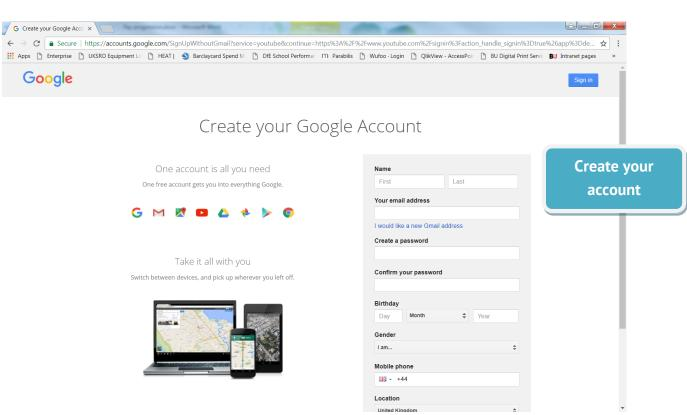
How does it work?

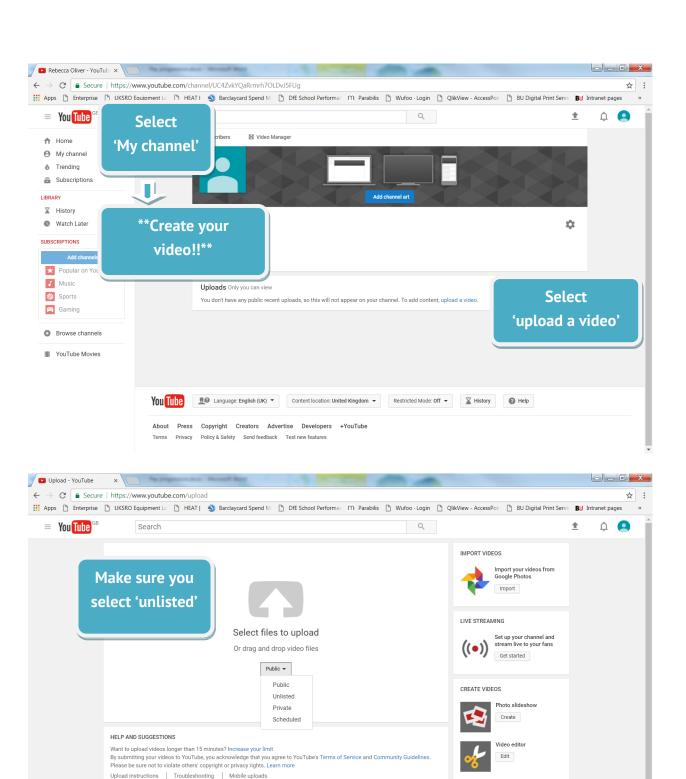
Visit www.youtube.com and follow the instructions below -



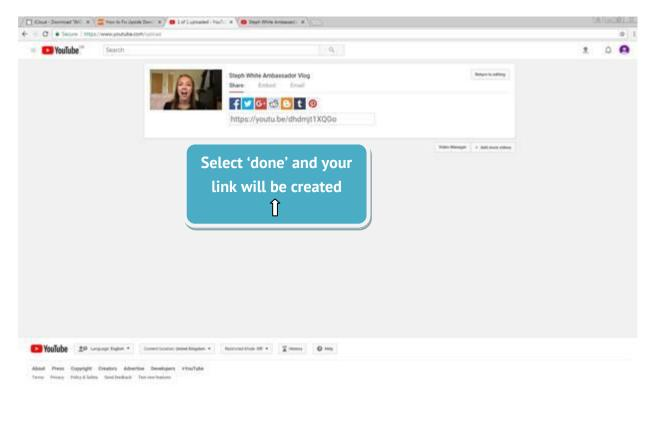








About Press Copyright Creators Advertise Developers +YouTube
Terms Privacy Policy & Safety Send feedback Test new features



1. Produce a 1-2 minute video on why you want to be a student ambassador. See our video application guide.

Please copy and paste the link to your YouTube video submission below.

Copy and paste your link into your application form.

Once you have created your video link and pasted it into the form, complete the rest of your application and then click 'Submit'.